Anxiety in youth: A family-based treatment approach

Stephanie C. Eken, MD, FAAP and David M. Jacobi, PhD

Tuesday, November 10, 2020

Disclosures

Stephanie C. Eken, MD, FAAP, and David M. Jacobi, PhD, have each declared that s/he does not, nor does his/her family have, any financial relationship in any amount occurring in the last 12 months with a commercial interest whose products or services are discussed in the presentation. Drs. Eken and Jacobi have each declared that s/he does not have any relevant non-financial relationships. Additionally, all planners involved do not have any financial relationships.

Learning objectives

Upon completion of the instructional program, participants should be able to:

ROGERS

Behavioral Health

- 1. Describe three essential elements of exposure therapy
- 2. Describe at least two strategies to reduce symptom maintaining behaviors

What we'll cover in this webinar

Essential elements

- Psychoeducation for patients and families
- Understanding the elements of exposure therapy
- Therapist beliefs and influence on providing exposure therapy

Compliance factors

- Comorbidity
- Managing noncompliance
- Functional assessment

Accommodation

- What is symptom accommodation in anxiety disorders?
- How does symptom accommodation interfere in the treatment of anxiety disorders?
- How to help families reduce accommodations

1

A note about diversity

"Although considerable strides have been made in understanding, diagnosing, and treating obsessive-compulsive disorder (OCD), not all groups have benefited from these advances. OCD in ethnic and racial minority groups has been – and continues to be – a neglected area of study. The last 15 years of research has shed new light on OCD in African Americans, with some fascinating findings and new questions to answer."

(Williams, Debroux & Jahn 2016)

Diversity, cont'd

Treatment programs: Under representation of minorities in specialized programs for OCD/anxiety

Prevalence: Prevalence of OCD in African American population similar to general population

Recruitment for research: efforts to recruit for research by using less technical descriptors, use of African American therapists to conduct the evaluations and advertising in traditionally African American institutions Barriers to treatment: May include cost, transportation, stigma, fear of therapy, lack of awareness of anxiety symptoms and proven treatments for anxiety, lack of providers trained to treat OCD, cultural beliefs barring involvement in mental health treatment

Symptom dimensions: Misdiagnosis (more likely to be diagnosed as psychotic) and not receive appropriate care.

Comorbidity: Majority of those with OCD have co-occurring disorders (mood, anxiety, substance use) which can complicate diagnosis and treatment

(Williams, Debroux & Jahn 2016)

5


7

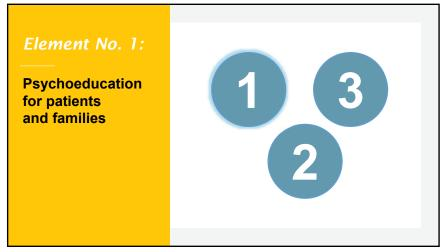
Cross-cultural perspective

- Prevalence of OCD appears roughly consistent across ethnic groups in US (Himle et al., 2008)
 - African and Caribbean Americans showed an OCD lifetime prevalence of 1.6%
- Epidemiologic studies in other countries find similar rates cross nationally (Weismann et al., 1994)
 - Brazil lowest at 0.3%
 - Hungary highest at 2.7%
- Estimated to effect 112 million people worldwide during their lifetime

Religious differences

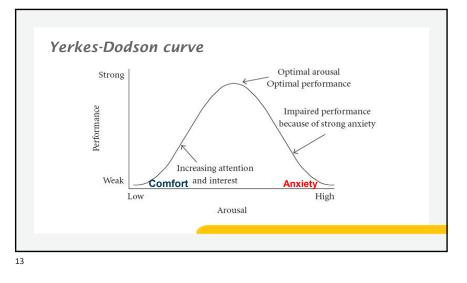
- Christian samples reported symptoms were obsessions with contamination and thought control (Abramowitz et al., 2004)
- Catholic samples have an emphasis on perfectionism (Sica et al., 2002)
- Islamic samples centered on cleanliness, purity and religious themes (Saleem et al., 2009)
- Hindu samples show prevalence of obsessions with cleaning and contamination (Girishchandra et al., 2001)
- Jewish samples reported higher rates of scrupulosity (Huppert et al., 2007)

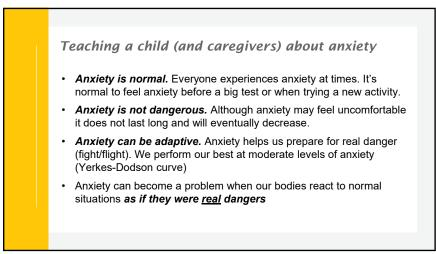


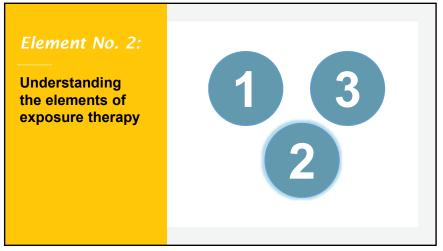


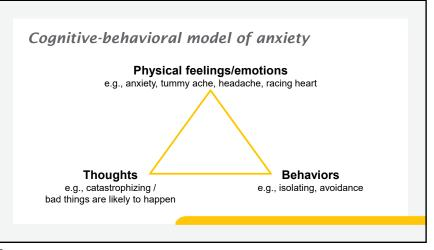
Anxiety vs. fear

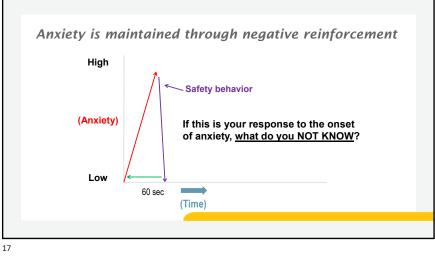
- Anxiety Apprehension about a future threat
- Fear Response to an immediate threat
- · Both involve physiological arousal
- Both can be *adaptive*
 - Fear triggers "fight or flight"
 - · Anxiety can increase preparedness
- Yerkes-Dodson curve (next slide)

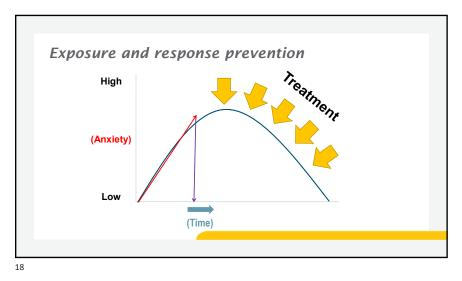


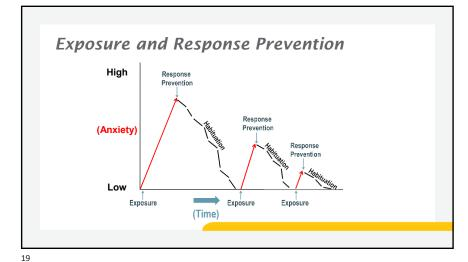




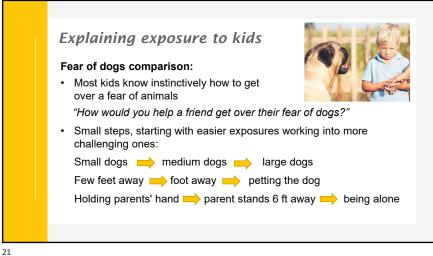






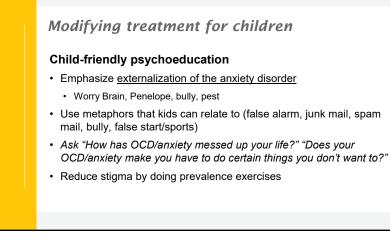












Modifying treatment for children

Anxiety rating scales:

- Not all children can grasp 0-10, 0-100 scales
 - · Worry thermometer
 - Faces
 - Colors (Red/Yellow/Green)
 - High/Medium/Low
 - · Tallies: do exposure for 5 min, wait 1 min, repeat
- · Have parents use the scale as well in conversation to normalize it



Modifying treatment for children

Be very specific about response prevention guidelines


- Showering is limited to 15 minutes daily; handwashing is limited to only after bowel movements and before meals (or never)
- · Washing body parts only once, refraining from counting, etc.
- No self-assurance, distraction, mental rituals during exposure

Need to track using ban book

 May need to find creative ways to increase compliance (e.g., wear ban book as necklace, include as part of goals list)

Remember: Response prevention is a limiting factor – if no RP then cannot move on to next exposure

25



Background

Though efficacious, exposure therapy is not adopted well

- · Majority of clinicians do not use exposure
- · Cautious delivery style among users
- Not using session time effectively (not doing ERP in session) (Reid et al. 2017)
- Not having the proper education/training on how to utilize exposure-based interventions – ERP used only <u>30% of time</u> to treat kids with OCD (Reid et al. 2018)



Negative beliefs about exposure: A barrier to dissemination

These negative beliefs are associated with:

- Underutilization of exposure (e.g., van Minnen et al., 2010)
- Overly cautious delivery of exposure
 - Attempts to minimize patient anxiety (e.g., diaphragmatic breathing) (Freiheit et al., 2004)
 - Allowing patient safety behaviors (Deacon et al., 2013)
 - Reassuring patients of safety (Harned et al., 2013)
 - Shortened duration of exposure

30

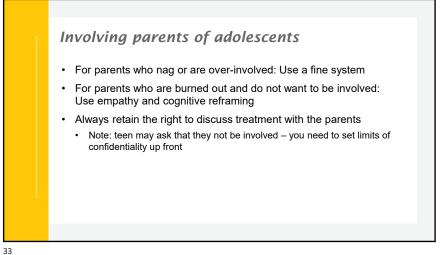
Involving the family

- Better treatment outcomes
- · Have parents/caretakers do all sessions with kids up through age 12
- Teach the parents/caretakers how to do exposure work effectively, identify and reduce symptom accommodations, learn behavioral management skills, identify new obsessions/compulsions
- Allows you to catch mistakes early and role model managing difficult situations

Roger Behavioral Health's partial hospitalization programs require parents to be on site for the first five days. After that, attendance is decided on a case-by-case basis.

Involving parents of adolescents

- Parents/caretakers must be present for assessment, and for the start/finish of each session
- Work with parents to establish goals list
 - · May need to sign off on exposure and other goals
- · Can provide rewards for successful completion of goals list work
- Participate in some sort of parent training-in intensive programs these are provided weekly
 - Can send handouts home for review



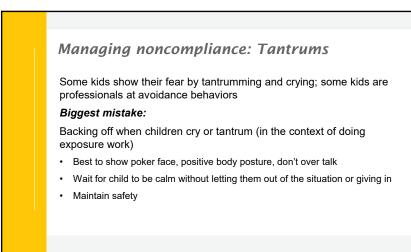


Comorbidity

- Risk for developing other types of anxiety disorders/or psychiatric disorders
- · Co-morbid psychiatric disorders:
- Other anxiety disorders
- ADHD
- Autism Spectrum Disorder
- · Substance use in older teens
- Depression (kids-somatic complaints, acting out, aggression)
- · Learning disabilities
- Eating disorders
- · Increased risk for adjustment difficulties in adulthood

Rogers residential outcomes Comorbidity is the norm

Avg. no. Diagnoses / patient = 2.54	Adolescent Center	Avg. no. Diagnoses / patient = 3.38
Frequency %	Diagnosis	Frequency %
51.39	OCD	75.11
39.81	MDD, single episode	61.89
24.54	ADHD-AII	31.00
15.28	GAD	29.96
13.43	Social Phobia	27.97
	Diagnoses / patient = 2.54 Frequency % 51.39 39.81 24.54 15.28	Diagnoses / patient = 2.54Adolescent CenterFrequency %Diagnosis51.39OCD39.81MDD, single episode24.54ADHD-All15.28GAD



Managing noncompliance: Tantrums

- · Sometimes rewards do not entice kids
- Start treatment in the parking lot or at the child's home
- Do not make treatment optional
- Tell them that they deserve to be happy and to have fun and do things like other kids
- Assume that they are anxious
- Find out what their parents told them...or didn't tell them!

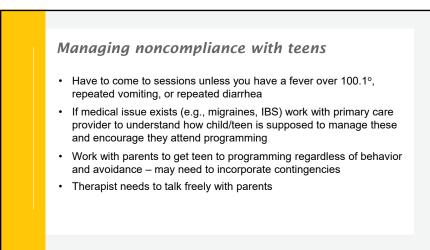
Managing noncompliance: Tantrums

- Be matter of fact about the child hating therapy
- Suggest that their cooperation might be advantageous
- · Act unconcerned and relabel their opposition as fear
- Keep the session going forward
- Be patient it may take time for child to engage

Managing noncompliance: Tantrums

- Most kids hate being bored and having to sit outside during a session, or waiting in a parking lot
- Tantrums need an interested audience to stay alive....
 In the residential world, kids are removed from the room if a child is acting out. Staff are calm and offer the child options
- Use lots of cognitive reframing with the parents while the kid tantrums
- Keep an office full of candy, treats, soda pop, juice boxes, toys, and offer them for being cooperative

39



Functional behavior analysis / assessment

Antecedent	Behavior	Consequences
Other receiving attention	Kick / Hit peers / Look sad	Attention
Start of treatment block	Look sad / Act out	Get out of doing treatment
Check out line - See candy	Scream	Get candy



Examples of family/symptom accommodation

- Assisting a teen to hand wash or complete shower rituals
- · Accompanying teen to store due to panic
- Not calling on a child in the classroom
- Providing reassurance for worries
- Changing parental routine to be available to answer teen's calls or texts from school
- · Buying items needed to complete rituals
- Speaking for a socially anxious child

- Allowing teen to "confess"
- Repeating phrases or actions (scripting)
- Having parent check the closets, electrical items, door locks, etc.
- Allowing teens to avoid certain activities, places, objects or persons because of anxiety

Why some families accommodate

- It's easier in the beginning
- You think it is helpful
- It worked with your other children
- · It's hard to tolerate your child's anxiety/distress
- You fear your child will feel unloved if you don't accommodate
- You fear your child's behavioral response

45

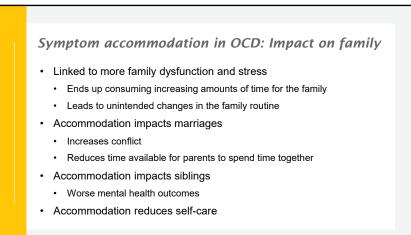
Symptom accommodation in OCD: Frequency

- Most research completed with parents or family members of individuals with OCD
- Rates of accommodation very high (approximately 60-97%)
- · High rates of accommodation also reported with siblings
- · Most frequent types of accommodation:
 - · Providing reassurance
 - · Waiting for rituals to be completed
 - · Assisting with avoidance of anxiety-provoking stimuli
 - · Directly participating in rituals

Symptom accommodation in OCD: Why is it problematic?

- Leads to more negative family dynamics
- Maintains or worsens OCD symptoms
 - Provides short-term relief *negatively reinforcing the behaviors* due to allowing the individual to avoid anxiety or other negative consequences of his/her symptoms
 - Prevents the individual from experiencing a reduction in anxiety after facing the feared situation without rituals/avoidance → prevents habituation
- Reduces negative consequences of an individual's OCD symptoms/behaviors that may impact the individual's motivation for change or involvement in treatment

46



What's the problem with accommodating?

Accommodation conflicts with goals of CBT

- Limits opportunities for child to learn that feared consequences don't happen
- Reduces child's motivation to change
- · Prevents habituation

Associated with poorer treatment outcomes in children and adults with OCD

- · Reduces effectiveness of CBT and long-term outcomes
- Numerous studies have demonstrated smaller reductions in CY-BOCS scores and worse functioning for children when families accommodate

Parental factors

Parental anxiety can lead to:

- · Over-identifying with patient's anxiety
- · Inability to tolerate child's distress

20% of parents of children with OCD, have OCD themselves

· Understanding the "need" to complete rituals

Overinvolved parenting

If you have a history of rescuing your child from situations/consequences, this
is a pattern likely to re-occur with anxiety

50

Treatment outcomes: Peris et al. 2012

- *Family accommodation* is a major predictor of treatment response and relapse in children and adults with anxiety or OCD
- Family conflict and blame typically increases with accommodation which also worsens outcomes
- Long-term outcomes in adulthood *are worse* in families with high levels of accommodation and intrusiveness
- However, families that can work together cooperatively (i.e., *family* cohesion) tend to have kids that do better in treatment



Strategies to help parents become a parent-coach

Mentally prepare yourself

- Your child will NOT thank you for removing accommodations
- It is likely that your child will initially get worse when you withdraw accommodations (extinction burst)
- Be aware of your body language and tone of voice when your child is anxious = put on your poker face!
- You can be empathetic without being accommodating (parallel with learning to be an exposure therapist)

Strategies to help parents become a parent-coach

Reducing accommodations

- Needs to be in concert with the treatment team and the CBT goals
- Important that your child knows we are working together and *are in* agreement
- Typically, accommodation reduction occurs gradually, but in a residential setting we tend to withdraw it more quickly
- You should prepare your child for accommodation reduction through good communication
 - Discuss working as a team to fight anxiety and OCD
 - · Separate anxiety and OCD driven behaviors from child
 - · Accommodation is allowing anxiety/OCD monster to "win"

Reducing accommodations, cont'd

- · Have a plan if your child becomes upset or overwhelmed
 - Timely disengagement if child is escalating or having only anxiety-driven conversations
- Do NOT over talk when your child is going into "meltdown mode"
- Feelings cannot always be controlled, but the ways feelings are managed can
- · Natural consequences to behaviors should be implemented
- · Wait to process incidents when your child is calm

Reassurance seeking – examples

Requests for reassurance

- "Are you sure you....locked all the doors?"
- "Did you touch my sheets?"
- "Did I hurt your feelings?"
- "Do you love me?"
- "I did a bad job."
- · Calling parents repeatedly from school to make sure they are "okay"

Information Seeking			
Asks a question once	Repeatedly asks the same question		
Asks a question to be informed	Asks questions to feel less anxious		
Accepts the answer provided	Responds to the answer by challenging the answerer, arguing, or insisting the answer be repeated or rephrased		
Asks people who are qualified to answer the question	Often asks people who are unqualified to answer the question		
Asks questions that are unanswerable	Often asks questions that are unanswerable		
Seeks the truth	Seeks a desired answer		
Accepts relative, qualified or uncertain answers when appropriate	Insists on absolute, definitive answers whether appropriate or not		
Pursues only the information necessary to form a conclusion or make a decision	Indefinitely pursues information without ever forming a conclusion or making a decision		
Developed at the Anxiety Disorders Center, St. Louis Behavioral Medicine Institute			

58

How to reduce reassurance

- What do you think?/Maybe yes, maybe no/ I don't know. Give your child the opportunity to answer the question themselves.
- One worry question per hour/4 hours, etc. Limit the number of worry questions/day/hour.
- **Delay reassurance**. Insert a predetermined length of time before answering questions to increase tolerance for uncertainty.
- Coins in the pocket to use for reassurance. Use rewards to increase motivation to tolerate anxiety.
- Long-term vs short-term gain. With compliancy issues, perform a costbenefit analysis to increase insight.
- **Role play responses.** Practice responding to reassurance questions in session.

Reassurance vs. validation

Reassurance:

The act of removing doubt or fear; a verbal or nonverbal action that is done in an attempt **to reduce someone's doubt, fear, or distress** (e.g., anything that artificially reduces anxiety or attempts to **offer certainty** when certainty is not available).

Validation:

Verbal or nonverbal communication to another person that his or her emotions, thoughts, and behaviors **have causes and are understandable** given the situation or individual's learning history; verifying the facts of a situation.

Nonjudgmental; acknowledging someone else's point of view; conveying understanding and empathy without trying to fix things or challenge the person

	Strategy	Validating	Invalidating
How to validate	Actively listen	Providing your child undivided attention; looking at them while they talk	Checking your cell phone for messages while talking to your child; multitasking in any way
	Be mindful of verbal and nonverbal reactions	Making eye contact; nodding; mirroring the child's affect	Rolling eyes, walking away, sighing; saying "you shouldn't feel that way"
	Observe what the other person is feeling in the moment. Look for a word or words to describe the feeling.	"I want to make sure I understand. You're feeling anxious and worried because you have a test coming up, is that right?"	"I'm sure that's not it"; "that's no reason to be upset"; "I don't understand", "that doesn't make sense"
	Reflect the feeling back without judgement.	"Not having certainty about the outcome of an exam is scary." I can understand how much easier this would be to handle if we knew that everything is going to be alright."	"I get that you're anxious, but you have to get this work done." "If you don't get this under control, you're [insert consequence here]."
	Show tolerance! Look for ways the emotions, thoughts and actions makes sense given the context of the situation and your child's previous experiences.	"I don't blame you for feeling hopeless about school; things keep piling up and you feel like you're drowning in expectations."	"This is just the way it is"; "You have to"; "If you try harder, you can do this"; "You're too smart to let your emotions get in the way"

Accommodation: Case study

Robert is an 11-year-old with severe contamination fears of germs and toilet water. He avoids going into public restrooms, touching doorknobs, and shaking people's hands. He has hand washing and cleaning rituals that take him over 8 hours per day to reduce his fear that he will die if he is not "clean enough". He does not allow his family to touch him or sit in his two designated spots at home. There is special place in the laundry room where his clothes and school items are placed away from everything else. Robert will become verbally and, sometimes, physically aggressive if his younger sister who is "really gross" enters his room or touch his items.





